Q-Lite[™] Encryption Rugged

Encrypted Satellite Modem



IP65 Weatherproof Modem for Outdoor Use



Overview

The compact **Q-Lite™ Encryption Rugged** is an IP65 weatherproof outdoor satellite modem that is ideal for portable communications and comms-on-the-move. Incorporating our industrial temperature grade **Q-Lite™** modem card, it is suitable for all types of IP services including broad-cast video, trunking, backhaul and internet.

The **Q-LiteE Rugged** is fully compatible with our **Q-Flex™** and **Q-MultiFlex™** modems (for point-to-point and point-to-multipoint respective-ly).

The **Q-LiteE Rugged** modem supports Paradise Datacom's low latency Fastlink LDPC for latency sensitive applications and DVB-S2 / DVB-S2X, the most powerful and robust modulation and coding available for the space segment, supporting modulations from QPSK to 64APSK and data rates to 345Mbps. The Modem has an extended L-band frequency range, better RF performance, higher processing capability therefore allowing for future upgrades. Multiple serial interfaces are available or the unit may be used for L2 Bridging or L3 routing of IP traffic. In addition, the unit may be used in the highly efficient Trunking mode, where maximum performance is achieved in terms of bit rate and packets per second, with zero jitter.

It is ideal as a versatile point-to-point network modem or a remote modem in a point-tomultipoint network.

The Q-Lite can also be provided in a half-width and full-width chassis.

Advanced Bandwidth-Efficient Features

Paired Carrier+™ is our enhanced carrier overlap technology that allows transmit and receive carriers to occupy the same space segment.

DVB-S2X, is between 20% and 60% more bandwidth efficient than its predecessor, DVB-S2.

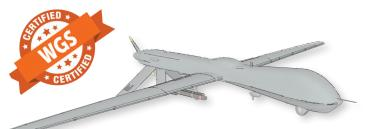
Bandwidth-saving IP features include ACM, acceleration and header and payload compression.

Markets and Applications

- Portable/mobile communication systems
- Compact, low-power VSAT terminals
- Man-packs
- IP trunking & IP/cellular backhaul
- Corporate & government networks
- Maritime, oil & gas communications
- Broadcast (H.264/H.265, HD, Ultra HD, etc.)

Features

- IP65 weatherproofing for outdoor use
- AES-256 Encryption
- Data rates to 345Mbps
- Four IP65 Ethernet ports
- Optimized spectral roll-offs, including 5%
- XStream IP[™] advanced IP optimization suite including TCP Acceleration, header & payload compression, traffic shaping & ACM
- DVB-S2/S2X, FastLink™ LDPC & TPC
- VLAN/MPLS/Layer 2/Layer 3 support
- -20 °C to +55 °C operation
- AC, 12V & 24V DC input power supply options
- Optional L-band services (10MHz output, LNB power, 24V to external BUC)
- LinkGuard[™] signal-under-carrier interference detection
- Built-in spectrum & constellation monitors
- DVB Carrier ID. Fully compliant with DVB- CID standard
- TRANSEC (SAF option; limit <25Mbps) provides additional protection for communication channels
- **Q-NET™ Navigator** network control application included as standard
- Compatible with Q-Flex[™] and Q-MultiFlex[™]
- Standard and custom mounting options
- Available in WGS-certified model





Why Q-Lite Encryption Rugged?

Our Flagship Software Defined Modem is Paradise Datacom's most innovative and flexible Satellite Modem to date

STATE OF THE ART

- DVB-S2X up to 64APSK provides the highest bandwidth efficiency
- FastLink Low latency LDPC provides advanced optimisation modes for latency sensitive applications.

SECURE

- SCPC is both secure, and with Paradise Modems, easy to provision
- For enhanced security, AES-256 encryption is standard
- Optional TRANSEC processingAAA Radius support and access
- control lists.

TELEDYNE PARADISE DATACOM

Status O Carrier O TX O RX O

COMPATIBLE

- Reuse your existing code
- Functional replacement for Q-Flex and older series Modems.
- No need for extensive retraining of Maintenance staff.
- Supports legacy interfaces and FEC schemes
- Supports IF and L-band in one unit.

CONVENIENT

- Outdoor Power Supply Unit or Battery Power (charger available)
- Built in Spectrum Analyser and Constellation monitor

PRACTICAL

- IP65 Weatherproofing for outdoor use
- Intuitive web browser and Q-NET compatible
- Built in test tools, no need for expensive test equipment

EFFICIENT

- Paired Carrier+ saving up to 50% Bandwidth
- 5% spectral roll off saving 15% bandwidth over the standard 20%
- Advanced optimisation features, including TCP acceleration, Header and Payload compression.

WELL EQUIPPED

Transmitter Fast:

- Up to 345Mbps /
- 70Msps Output power: IF 0 to -25dBm; Standard L-Band +5 to -40dBm

Interface Ports

- Convenient:
- For IP traffic and legacy interfaces
 Allowing seamless migrat
- Allowing seamless migration from serial to IP
- 4 GB Ethernet ports, Layer 2 Bridge, Layer 3 router.

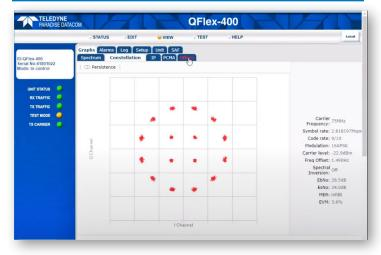
RF Stages Future Proof:

- Transmit and Receive speeds field upgradeable, only pay for the capacity you need now
- Extended L-Band coverage from 950 to 2,450 MHz
- Wideband IF 50 180MHz

Receiver Fast:

 Up to 345Mbps/ 70Msps

Powerful Onboard Test Equipment



Constellation view: The Rx Constellation Monitor can be used to check for correct modem operation including checking for signal distortion and phase noise. The persistence mode is useful for showing any long-term effects due to phase noise and interference.



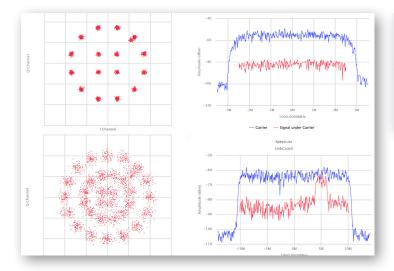


Spectral view: The Rx Spectrum Monitor is a powerful real-time spectrum analyser within the modem that is used to view the received signal spectrum. The monitor can not only display the wanted carrier but a Super Wide view allows checking for adjacent interfering carriers.

Inbuilt Bit Error Rate Test Set (BERT): The internal PRBS BER Tester allows pseudo-random bit patterns to be injected into the main traffic or overhead channel and the BER results to be monitored. Use of the ESC and AUX channels allows continuous real time traffic performance monitoring whilst the modem carries traffic. As well as average BER, number of bit errors and sync status, latency can also be measured.

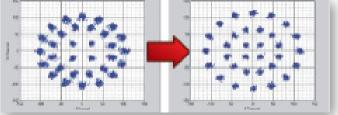
LinkGuard[™] Interference Detection

Built-in Spectrum Analyser showing LinkGuard™ Signal-Under-Carrier interference detection without/with interferer present.



ClearLinQ™

'Before and after' constellations showing ClearLinQ[™] Adaptive Tx Pre-distorter compensating for severe non-linear signal distortion to a 32APSK carrier.



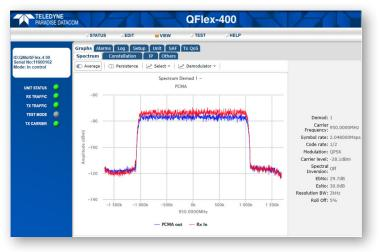
Advanced Bandwidth-Efficient Features

The Q-Lite[™] Encryption Rugged modem supports the most powerful bandwidth-saving technology available.

DVB-S2X, is between 20% and 60% more bandwidth efficient than its predecessor, DVB-S2.

Paired Carrier+™ is our enhanced carrier overlap technology that allows transmit and receive carriers to occupy the same space segment.

XStream IPTM bandwidth-saving IP features include ACM, TCP acceleration and header and payload compression.



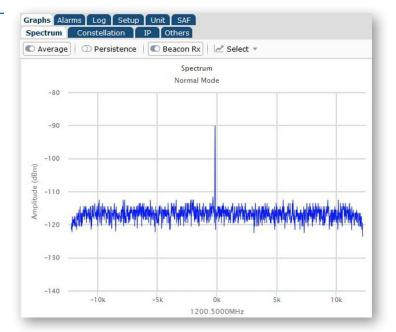
Included Network Management

Q-NET Navigator supports monitor and control of all Paradise modems from a single application. Includes easy-to-use navigation, support for multiple operator roles / access levels, continuous status / alarm polling and full access to all modem features. The web based Q-NET Navigator is included as standard, free of charge.

Paired Carrier+: used to reduce the occupied satellite bandwidth by up to 50% by overlaying the transmit and receive carriers in the same space segment. Adaptive self-interference cancellation is used to remove the unit's transmitted signal from the composite received signal, leaving just the desired signal.

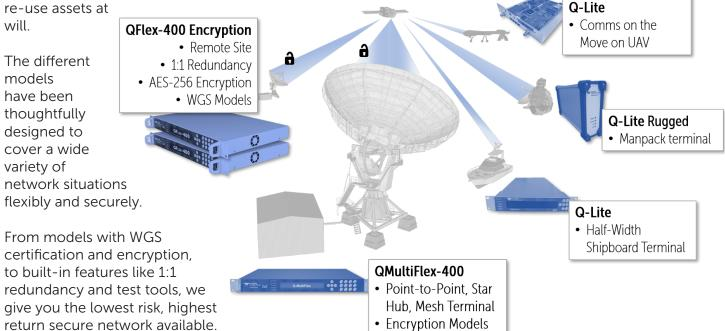
Beacon Receiver Function

Q-Lite[™] detects satellite beacon transmissions down to very low signal levels. This helps with automatic antenna pointing and removes the need for a separate beacon receiver.



The Q-Net Family

Q-Net is a fabric that allows each of the Q-Series modems to seamlessly inter-operate giving you the ability to upgrade your network and



The Paradise Family of Secure SCPC Modems

Paradise SCPC Modems		Point- Mesh to-Point	Mesh	Point-to-MultiPoint, Star, Hybrid		Features of Note	
					Hub	Remote Site	_
Standard 1U 19"	1U 19" Rack	QFlex-400	\checkmark			\checkmark	PCMA+ enhanced carrier overlay available
		QMultiFlex-400	\checkmark	✓	✓	✓	Optional Embedded Hub Canceller
		QFlex-400 P2MP	\checkmark			8 🗸	Configured remote
		QubeFlex	✓				Small Sat/LEO - support for CCSDS
		AXIOM-N	✓			✓	IP-centric modem
Factor _	Rack Mount Half Width	Q-Lite Half Width	\checkmark		05	\checkmark	Mountable side-by-side in 1U rack space
		AXIOM-C	\checkmark	in the			Compact IP-centric modem
	Rugged	Q-Lite Rugged	\checkmark				IP65 weatherproof outdoor modem
		AXIOM-R	\checkmark			v v	IP67 IP-centric modem
	OEM Card	Q-Lite Card	\checkmark		Comments of the second s	✓	For OEM integration
		AXIOM-X	\checkmark			✓	Our smallest modem

All modem models except QubeFlex are also available as **encrypted models**, capable of TCP/IP packet payload encryption using symmetric AES with 256-bit keys. Note that these models are export controlled.

The QFlex-400, Q-Lite, Q-Lite Half Width and Q-Lite Rugged models are also available as **WGS-certified** models.

Main Specifications

Frequency	950 to 2,450MHz (resolution 100Hz) TNC connectors for Tx & Rx
Data Rates	Standard: 2,048kbps Options: 5, 10, 25, 60, 100, 200 & 345Mbps
Data Rate Limits	DVB-S2/S2X: 55kbps to 345Mbps FastLink™ LDPC: 18kbps to 100Mbps TPC: 2.4kbps to 60Mbps DVB-S/DSNG: 100kbps to 50Mbps (1bps resolution)
Symbol Rate Limits	DVB-S2/S2X: 150ksps to 70Msps FastLink™ LDPC: 18ksps to 40Msps TPC: 2.4ksps to 40Msps DVB-S/DSNG: 100ksps to 40Msps
Operating Modes	DVB-S2/S2X (EN 302 307-1 & EN 302 307-2) Closed Network (+ ESC) (IESS-315) DVB-S/DSNG (EN 300 421 & EN 301 210)
Impedance	50 Ω
Return Loss	950MHz to 2GHz >16dB 2GHz to 2.45GHz >12dB
Traffic Interfaces	Four Gigabit Ethernet ports (RJ45 connectors; used for IP traffic and M&C)

Test Facilities & Alarm Outputs

Built-in Test Tools	As part of built-in web server: Rx constellation monitor; Rx spectrum analyser; LinkGuard™ Signal-Under -Carrier interference detection; beacon receiver function that provides automatic detection of satellite beacon transmissions; time graphs for key performance indicators (IP throughput, Eb/No, etc.)
BER Tester	Bit error rate tester operates over main traffic or ESC channel, allowing BER monitoring while on traffic. Not available in DVB-S2/S2X modes. Supports various test patterns compatible with common BER testers
Other Test Modes	Transmit CW Transmit alternate 1-0 pattern Simulated satellite delay for TCP/IP packets

Mechanical/Environmental

Size	440mm x 214mm x 90mm
Weight	2.5kg (excluding external power unit)
Power Supply	Options: Outdoor PSU (mains to 24V DC) 24V <u>+</u> 5%. Recommended <u>+</u> 0.5V 12V DC input option (Modem consumes ~30 Watts)
Compliance	FCC, CE and RoHS compliant
Safety Standards	EN 62368-1:2014
Emissions & Immunity	Emissions: EN 55032:2015 Class A Immunity: EN 55032:2017
Operating Temperature	-20°C to +55°C
Storage Temperature	-20°C to +70°C (limits must not be exceeded)
Weather- proofing	Sealed enclosure rated for IP65
Shock & Vibration	Certification to relevant part of MIL-810G currently in progress
Design & Production Facility Certification	Both the design and production facilities are ISO9001 certified; the production facility is additionally AS9100 certified (giving parts traceability)
Features	
ClearLinQ™ Adaptive Tx Predistorter つ	Corrects for linear & non-linear distortion in the RF chain (i.e. amplifier and transponder). Applicable to all FECs and modulations. Maximises amplifier linear output power; minimises required back-off. Up to 2dB performance gain
DVB-S2/S2X	Corrects for slope on the carrier and group delay (typ-

Corrects for slope on the carrier and group delay (typ-Rx Adaptive ically found at transponder edges, causing inter-symbol interference). The 9-tap Rx equaliser is provided as standard; automatically switched on above 10Msps

DVB Carrier ID Supports the identification of interfering carriers. **Option (ETSI** Allows identification of individual modem carriers by superimposing a low-power CID waveform onto the carrier with negligible degradation. Supported for all carriers. The CID waveform contains a unique Carrier ID and other identity information. A carrier monitoring system is required to decode CID waveforms

Standard: 4-port Gigabit Ethernet switch (RJ45 connectors; used for IP traffic and M&C) Options (maximum of one additional interface may be selected):

- EIA-530 (RS422, X.21, V.35 and RS232 on 25-pin • D-type female)
- **Quad ASI** (75 Ω BNC female)

Please contact us regarding support for other interfaces

Optional Functionality

Equaliser

TS 103 129)

0

Traffic

0

Interfaces

Modulator

LE to AOdDm (OEO to 1 OEOMUID)
+5 to -40dBm (950 to 1,950MHz) 0 to -40dBm (1,950 to 2,150MHz) 0 to -30dBm (2,150 to 2,450MHz)
Stability: <u>+</u> 1.0dB, 0°C to 50°C Accuracy: <u>+</u> 0.375dBm
5%, 10%, 15%, 20%, 25%, 35%
<u>+</u> 2° maximum
±0.2dB maximum
-30dBc minimum
As EN 302 307, EN 300 421, IESS-308 & EN 301 210; minimum 16dB better than IESS-308/309
Better than –55dBc/ 4kHz in-band (at 0dBm to –30dBm output)
-65dB minimum
External 24V DC input can also be used to power a BUC via IFL cable
Via IFL cable; 10MHz \pm 0.01 ppm; 2dBm \pm 2dBm

Demodulator

Input Range (dBm)	Minimum: -140 + 10 log (symbol rate) Maximum: -68 + 10 log (symbol rate)
Maximum Input Power	+10dBm
Wanted-to- Composite	-102 + 10 log (symbol rate)
Frequency Sweep Width	\pm 1kHz to \pm 255kHz (1kHz steps)
Acquisition Time	Dependent on FEC, data rate and sweep width
RX Spectral Roll-off	5%, 10%, 15%, 20%, 25%, 35%
LNB 10MHz Reference	Via IFL cable; 10MHz \pm 0.01ppm; 2dBm \pm 2dBm
LNB Voltage	Programmable 13V, 15V, 18V, 20V or 24V DC to LNB via IFL cable; maximum 0.5A

Ethernet: Standard Features

	Standard T Catal CS
Bridging and Static Routing	Trunking mode: Hardware Layer 2 switch supporting 345Mbps bi-directional traffic at up to 200,000 packets per second; zero jitter
	Layer 2 bridge & Layer 3 router: Software processing capability of up to 150,000 packets per second
IPv4/IPv6	Dual IPv4/IPv6 TCP/IP supporting IPv4/ IPv6 bridging and routing
VLAN Support	IEEE 802.1q VLAN support
	IEEE 802.1p packet prioritisation using strict priority or fair weighting queuing
Software Defined Network Support	OpenFlow and other WA-SDN protocols provide support for network virtualisation; see Q-NET Satellite Network Solution white paper for more details
DHCP	DHCP client for automatic allocation of M&C IP address; DHCP server allocates IP addresses to network devices
NAT	NAT firewall; allows all network devices to share a single IP address when viewed from other end of satellite link
SNMP	SNMP v1, v2c & v3
Access Control Lists	Separate IP and MAC address black/ white user access control lists
Network Time Protocol (NTP)	NTP client synchronises modem time & date to NTP server; provides millisecond accuracy
Web Server	Modem web server M&C interface (including built-in tools listed under Test Facilities)
AAA RADIUS Secure User Login	Authentication, Authorisation & Accounting. Greater access control & accountability. Replaces standard modem login with user's personal network login credentials
IP Metrics	Tx, Rx throughput (bps, pps) graphs; dropped, errored packet counts
sFlow Performance Metrics	sFlow is the industry standard for network monitoring, giving full modem performance visibility to sFlow compatible network management devices
Active Queue Management (AQM)	Implements CoDel (controlled delay) which overcomes buffer bloat by maintaining a constant delay through the modem for all IP packets
MPEG over IP	Supports the efficient transfer of SMPTE 2002-2 MPEG2 transport streams over satellite
OpenAMIP Protocol Support	Controls modem interaction with compliant antenna control units to support antenna deployment/pointing/ tracking
Virtual Routing & Forwarding	VRF supports multiple modem routing tables, allowing inter-VLAN routing
Packet Generator/ Analyser	Generates & analyses TCP & UDP packet streams, allowing modem-to-modem IP testing without any PCs
Ethernet MTU Size	10k bytes

Encryption

AES-256	Supported on Q-LiteE™ model only. The
Encryption	Q-Lite [™] is identical to the Q-Lite [™] in every other
	respect

Ethernet: XStream IP™ DVB-S2X

Provided as standard as part of DVB-S2/S2X

ACM	Dynamically varies Modcod with varying link conditions, maximises throughput at all times by converting unused link margin into additional throughput; 100% link availability
DVB-S2/X VCM mode	Supports MultiStream mode where the outbound carrier consists of multiple Modcods. Up to 6 Modcod's are supported, which allows stations to be configured to receive any one of these Modcod's, depending on signal strength at the remote site.
VCM	Supports transmission/reception of two ASI streams or, one ASI stream with one IP stream, each with its own Modcod for optimal throughput
IP-over-DVB Encapsulation	Supports the transmission of IP pack- ets with/ without Ethernet frames over DVB-S2/S2X; encapsulates & decapsulates using GSE (see below), MPE (EN 301 192), ULE (RFC 4326) or Paradise XStream Encapsulation
GSE Encapsulation	Highly efficient encapsulation of IP packets or Ethernet frames; compatible with EN 302 307-2 standard, for use with DVB-S2 and DVB-S2X

Ethernet: XStream IP™ Option

XStream IPTM is an integrated set of IP optimization and traffic management features designed for maximum reliability and bandwidth efficiency. The maximum throughput depends on features enabled ϑ traffic format

.,
y e to
P &
СР

Paired Carrier+™ Option

0

0

0

Paired Carrier+™ Data Rate Options	Transmit and receive carriers are overlaid in the same space segment. Echo cancellation techniques are used to cancel the unwanted transmit carrier, leaving the wanted receive carrier. Supports an occupied band- width between 25kHz and 70MHz depending on license 256kbps, 512kbps, 1024kbps, 2.5Mbps, 5Mbps, 10Mbps, 15Mbps, 20Mbps, 25Mbps, 30Mbps, 40Mbps, 50Mbps,
Options	60Mbps, 80Mbps, 100Mbps, 200Mbps and 345Mbps traffic rate
Carrier Asymmetry	Symbol rate: Up to 10:1
Max Sym Rate	70MBaud (carrier roll-off 10% max)
Min Sym Rate	25kBaud
Delay Range	0 to 350ms
Cancellation Range	-10 to +10dB local to remote carrier
Cancellation ratio	28dB typical
Es/No degradation (symmetric carriers)	<0.1dB for Es/No ≤ 7dB. <0.2dB for 7dB < Es/No ≤ 11dB. <0.4dB for 11dB < Es/No ≤ 14dB. <0.5dB for 14dB < Es/No ≤ 16dB. <1.0dB for 16dB < Es/No ≤ 18dB. <1.5dB for 18dB < Es/No ≤ 20dB. <2.0dB for 20dB < Es/No ≤ 22dB.
Monitoring	Delay, frequency offset, power offset, lock status, chan- nel amplitude slope and group delay (consult sales)
Mobile Operation	Uses GPS data to continually recalculate position relative to satellite, allowing uninterrupted operation in mobile environments anywhere in satellite footprint

Forward Error Correction

DVB-S2X EN 302 307-2 CO Includes support for DVB-S2	Normal Frame: QPSK 13/45, 9/20, 11/20 8PSK 23/36, 25/36, 13/18 8APSK-L 5/9, 26/45 16APSK 26/45, 3/5, 28/45,23/36, 25/36, 13/18, 7/9, 77/90 16APSK-L 5/9, 8/15, 1/2, 3/5, 2/3 32APSK 32/45, 11/15, 7/9 32APSK-L 2/3 64APSK 11/15, 7/9, 4/5, 5/6 64APSK-L 32/45
	Short Frame: QPSK 11/45, 4/15, 14/45, 7/15, 8/15, 32/45 8PSK 7/15, 8/15, 26/45, 32/45 16APSK 7/15, 8/15, 26/45, 3/5, 32/45 32APSK 2/3, 32/45
DVB-S2 EN 302 307-1	QPSK 1/4, 1/3, 2/5, 1/2, 3/5, 2/3, 3/4, 4/5, 5/6, 8/9, 9/10 8PSK 3/5, 2/3, 3/4, 5/6, 8/9, 9/10 16APSK 2/3, 3/4, 4/5, 5/6, 8/9, 9/10 32APSK 3/4, 4/5, 5/6, 8/9, 9/10
FastLink™ Low-Latency LDPC ◯	BPSK 0.499 (O)QPSK 0.532, 0.639, 0.710, 0.798 8PSK/8QAM 0.639, 0.710, 0.778 16APSK/16QAM 0.726, 0.778, 0.828, 0.851 32APSK 0.778, 0.828, 0.886, 0.938 64QAM 0.828, 0.886, 0.938, 0.960
TPC	BPSK 5/16, 21/44, 3/4, 7/8 (O)QPSK 5/16, 21/44, 3/4, 7/8, 0.93 8PSK 3/4, 7/8, 0.93 8QAM 3/4, 7/8, 0.93 16QAM 3/4, 7/8, 0.93
	DV/D S. ODSV 1/2 2/2 2/4 5/6 7/9

DVB-S/DSNG DVB-S: QPSK 1/2, 2/3, 3/4, 5/6, 7/8 DVB-DSNG: 8PSK 2/3, 5/6, 8/9; **16QAM** 3/4, 7/8 (ETSI EN 300421/ 301210 compliant)

Included Network Management

Web browser user interface support provided standard. SNMP & command line interfaces support development of third-party user interfaces. The following network control application options is available

Q-NET™ Navigator A simple interface to allow all Q-series modems in a network to be monitored and controlled from a single desktop application. Provided as standard, free of charge.



Rear of **Q-LiteE Rugged** modem showing weatherproof connectors (4 x Ethernet, Tx, Rx and DC input). A mounting bracket allows the modem to be secured in place. Several mounting options are available and can be customised to suit individual requirements.



Ordering: Q-Lite[™] Encryption Rugged Satellite Modem

Standard Features	Description
Base Modem	🔗 Q-Lite modem in sealed, weatherproof chassis rated to IP65
	AES-256 Encryption
	2.4kbps to 2.048Mbps Closed Network (+ ESC) modem with 4-port Gigabit Ethernet ports for M&C and traffic
	All features described under Ethernet Standard Features
	L-band operation 950 to 2,450MHz; high-G 10MHz reference (with G sensitivity rating of 1 x10-9/g)
	TPC: BPSK, QPSK, OQPSK, 8PSK, 8QAM and 16QAM; to 60Mbps subject to prevailing modem data rate
	AUPC: Automatic Uplink Power Control
	All features described under Test Facilities
	Network a survey is a triangle data standard (see survey) a survey is a triangle data (see survey) and the data data data data data data data dat

Note: A power source is not included as standard (see over the page for options); a user-supplied 24V DC regulated input can also be used

Optional Features

•		
Tx Only	\bigcirc	Transmit functions only
Rx Only	\bigcirc	Receive functions only
Extend Tx Data Rate	\bigcirc	5Mbps data rate: Extends base operation to 5Mbps
	\bigcirc	10Mbps data rate: Extends 5Mbps operation to 10Mbps
	\bigcirc	25Mbps data rate: Extends 10Mbps operation to 25Mbps
	\bigcirc	60Mbps data rate: Extends 25Mbps operation to 60Mbps
	\bigcirc	100Mbps data rate: Extends 60Mbps operation to 100Mbps (FastLink, DVB-S2 & DVB-S2X only)
	\bigcirc	200Mbps data rate: Extends 100Mbps operation to 200Mbps (DVB-S2 & DVB-S2X only)
	\bigcirc	345Mbps data rate: Extends 200Mbps operation to 345Mbps (DVB-S2 & DVB-S2X only)
XStream IP™	\bigcirc	XStream IP Bundle, includes all of the features listed below (or select any combination of individual features):
	0	Traffic Shaping: Supports CIR/BIR/priority settings for IP streams classified by VLAN ID, IP address, Diffserv class, IEEE 802.1p priority, MPLS EXP field & MPEG2 transport stream PID
	\bigcirc	Header Compression: IP/UDP/TCP/RTP packet header compression (RFC 3095) plus Ethernet header compression
	\bigcirc	Payload Compression: TCP/UDP packet payload compression using the Deflate algorithm (RFC 1951)
	\bigcirc	Dynamic Routing: RIP, OSPF and BGP
	\bigcirc	TCP Acceleration: Up to 4,400 concurrent accelerated TCP connections to 100Mbps subject to prevailing data rate
DVB-S2X To 345Mbps subject to prevailing modem data rate limits	0	DVB-S2/S2X CCM Tx: DVB-S2 QPSK, 8PSK, 16APSK & 32APSK Tx operation per EN 302 307-1. DVB-S2X QPSK, 8PSK, 8APSK, 16APSK, 32APSK & 64APSK Tx operation per EN 302 307-2. Includes 5%, 10%, 15%, 20%, 25% & 35% spectral roll-offs. Includes XStream IP [™] DVB-S2X, which comprises ACM, VCM and IP-over-DVB encapsulation
	0	DVB-S2/S2X CCM Rx: Add-on card supporting DVB-S2 QPSK, 8PSK, 16APSK & 32APSK Rx operation per EN 302 307-1. DVB-S2X QPSK, 8PSK, 8APSK, 16APSK, 32APSK & 64APSK Rx operation per EN 302 307-2. Includes 5%, 10%, 15%, 20%, 25% & 35% spectral roll-offs. Includes XStream IP™ DVB-S2X, which comprises ACM, VCM and IP-over-DVB decapsulation
ClearLinQ™	0	Adaptive Tx Predistorter: Corrects for linear & non-linear distortion in the RF chain (amplifier & transponder). Applicable to all FECs and modulations
FastLink™ Low-latency LDPC	0	Add-on card; includes BPSK, QPSK, OQPSK, 8PSK, 8QAM, 16APSK, 16QAM, 32APSK & 64QAM; to 100Mbps subject to prevailing modem data rate limits; includes 5%, 10%, 15%, 20%, 25% & 35% spectral roll-offs as standard

Ordering: Q-Lite[™] Encryption Rugged Continued

Paired Carrier+™ Subject to prevailing modem data rate limits. Occupied bandwidth: minimum 25kHz; maximum 72MHz	\bigcirc	Paired Carrier+™ add-on card (requires one or more options below)
	\bigcirc	Paired Carrier+™ up to 256kbps (requires Paired Carrier+™ add-on card)
	Õ	Extends Paired Carrier+™ up to 512kbps
	0	Extends Paired Carrier+™ up to 1.024Mbps
	\bigcirc	Extends Paired Carrier+™ up to 2.5Mbps
	0	Extends Paired Carrier+™ up to 5Mbps
Paired Carrier+™ is also available as a low-cost 90 -day license for light users (the license counts down only when Paired Carrier+™ is being actively used) - please contact us for details	\bigcirc	Extends Paired Carrier+™ up to 10Mbps
	\bigcirc	Extends Paired Carrier+™ up to 15Mbps
	\bigcirc	Extends Paired Carrier+™ up to 20Mbps
	\bigcirc	Extends Paired Carrier+™ up to 25Mbps
	\bigcirc	Extends Paired Carrier+™ up to 30Mbps
	\bigcirc	Extends Paired Carrier+™ up to 40Mbps
	\bigcirc	Extends Paired Carrier+™ up to 50Mbps
	\bigcirc	Extends Paired Carrier+™ up to 60Mbps
	\bigcirc	Extends Paired Carrier+™ up to 80Mbps
	\bigcirc	Extends Paired Carrier+™ up to 100Mbps
	\bigcirc	Extends Paired Carrier+™ up to 200Mbps
	\bigcirc	Extends Paired Carrier+™ up to 345Mbps
Optimised Spectral Roll-Off	\bigcirc	Extends the standard 35%, 25% and 20% roll-off factors to include 5%, 10% and 15% roll-offs for TPC and legacy FEC's
DVB-CID	\bigcirc	DVB Carrier ID: Tx carrier identification per ETSI 103 129
IBS	\bigcirc	Satellite framing to IESS 309 with low-rate Intelsat ESC (to IESS 403) and high-rate IBS ESC
Legacy FEC	0	Sequential FEC (limited to maximum of 2.048Mbps); TCM 8PSK 2/3 to IESS 310; Viterbi BPSK/QPSK/OQPSK FEC rates 1/2, 3/4 & 7/8; Intelsat Reed-Solomon outer codec
TRANSEC (Transmission Security)	0	TRANSEC provides an additional layer of protection for communication channels. It builds on, but is separate from, encryption of the payload and is a licenced software activated feature (SAF) limited to <25Mbps.
Outdoor PSU	\bigcirc	Weatherproof PSU that converts mains input to 24V DC for powering the modem
12V DC Battery	\bigcirc	12V DC battery power source for powering the modem (comes with 12V to 24V DC to DC converter)
Battery Charger	\bigcirc	Battery charger for 12V DC battery

Global Sales Offices

U.K. HEADQUARTERS (Modem) Global Business Development & Sales Director (Modem) Paul McConnell Teledyne Paradise Datacom 106 Waterhouse Lane, Chelmsford, Essex, England, CM1 2QU Tel: +44(0)1245 847520 Mobile: +44(0)7720 707499 paul.mcconnell@teledyne.com

U.S. HEADQUARTERS (RF) Teledyne Paradise Datacom 11361 Sunrise Park Drive Rancho Cordova, CA 95742 <u>sales@paradisedata.com</u>

Global Business Development & Sales Director (RF) Timothy Sheerin, (508) 273-5902 timothy.sheerin@teledyne.com

Sales Director, Eastern U.S. & Latin America (RF) John O'Grady, (848) 220-6464 john.ogrady@teledyne.com

Sales Director, Western U.S. & Canada (RF & Modem) Bruce Grieser, (480) 444-9676 bruce.grieser@teledyne.com

Teledyne Paradise Datacom reserves the right to change specifications of products described in this document at any time without notice and without obligation to notify any person of such changes.

Refer to the website or contact Sales or Customer Support for the latest product information. The modem is classified ECCN 5A002.a.1 and is subject to U.S. Department of Commerce export control. Export re-export or diversion contrary to U.S. law is prohibited.



www.teledynedefenseelectronics.com/paradisedatacom