# QFlex-400<sup>TM</sup> Dual IF/L-Band Satellite Modem



# A Foundational Member of the Paradise Modem Family



#### **Overview**

Our Flagship QFlex-400 software defined Satellite Modem is our highest data rate Modem to date. The unit supports data rates to 345Mbps, has an extended L-band frequency range, better RF performance, improved carrier cancellation with paired carrier+, higher processing capability allowing for future upgrades and yet, is smaller and lighter than it's predecessors and has the lowest power consumption to date.

It is ideal as a versatile point-to-point network modem or a remote modem in a point-tomultipoint network. It is fully compatible with our Q-NET<sup>™</sup> satellite network solution and is a drop-in replacement for the Q-Flex<sup>™</sup> and Q-Lite<sup>™</sup> satellite Modems.



# **Markets and Applications**

- IP trunking & IP/cellular backhaul
- Fiber backup restoral services
- Corporate & government networks
- Maritime, oil & gas communications
- Broadcast (H.264/H.265, HD, Ultra HD, etc.)
- Universal service obligation networks
- Disaster recovery
- Hub modem for Q-Lite VSAT terminals

### **Features**

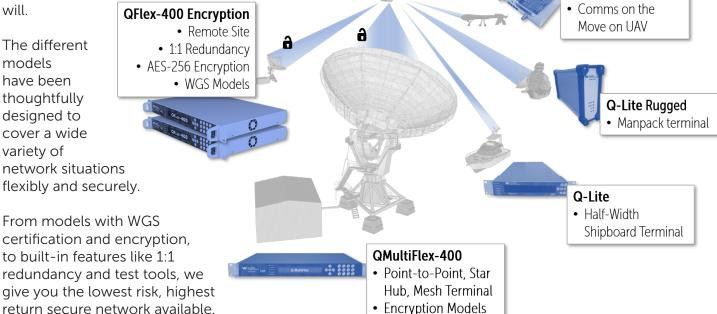
- Dual IF/L-band; data rates to 345Mbps
- Low power consumption, typically 30W
- XStream IP<sup>™</sup> advanced IP optimization suite, including TCP Acceleration, header & payload compression, dynamic routing, traffic shaping, jitter reduction & ACM
- DVB-S2/S2X & FastLink™ LDPC
- Optimized spectral roll-offs, including 5%
- Paired Carrier+™ enhanced carrier overlay
- LinkGuard<sup>™</sup> signal-under-carrier interference detection
- Built-in spectrum & constellation monitors
- DVB Carrier ID (to DVB-CID standard)
- Q-NET<sup>™</sup> Navigator network control app
- Interoperates fully with Q-Flex<sup>™</sup> & Q-Lite<sup>™</sup>
- Software Defined Network support: vendorindependent network device control using standard commands (supports OpenFlow)

Q-Lite



**Q-Net** is a fabric that allows each of the Q-Series modems to seamlessly interoperate giving you the ability to upgrade your network and

re-use assets at



# QFlex-400 - Satellite Modem

# Why QFlex-400?

Our Flagship Software Defined Modem is Paradise Datacom's most innovative and flexible Satellite Modem to date

QFLEX-400

# STATE OF THE ART

- DVB-S2X up to 64APSK provides the highest bandwidth efficiency
- FastLink Low latency LDPC provides advanced optimisation modes for latency sensitive applications.

#### SECURE

- SCPC is both secure, and with Paradise Modems, easy to provision
- For enhanced security, AES-256 encryption is optionally built in
- AAA Radius support and access control lists.

## COMPATIBLE

- Reuse your existing code
- Drop in replacement for the Q-Flex and Q-Lite Modems
- No need for extensive retraining of Maintenance staff
- Supports legacy interfaces and FEC schemes
- Supports IF and L-band in one unit.

CONVENIENT

 $\bigcirc$ 

- Optional BUC power Supply reduces need for external equipment
- Built in Spectrum Analyser and Constellation monitor

## PRACTICAL

D/B

- 1U rack mount chassis
- Simple front panel control with backlit LCD
- Intuitive web browser and Q-Net compatible
- Built in test tools, no need for expensive test equipment

## EFFICIENT

- Paired Carrier+ saving up to 50% Bandwidth
- 5% spectral roll off saving 15% bandwidth over the standard 20%
- Advanced optimisation features, including TCP acceleration, Header and Payload compression.

#### WELL EQUIPPED



#### Transmitter Fast:

- Up to 345Mbps/ 70Msps
- Output power: IF 0 to -25dBm; Standard L-Band +5 to -40dBm

#### Interface Ports Convenient:

- For IP traffic and legacy interfaces
- Allowing seamless migration from serial to IP
- 4 GB Ethernet ports, Layer 2 Bridge, Layer 3 router.

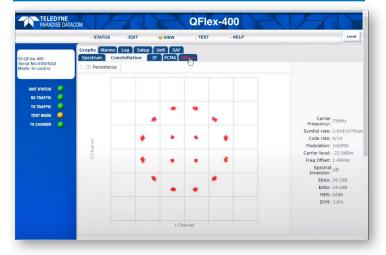
#### **RF Stages** Future Proof:

- Transmit and Receive speeds field upgradeable\*, only pay for the capacity you need now
- Extended L-Band coverage from 950 to 2,450 MHz
- Wideband IF 50 180MHz

#### Receiver Fast:

• Up to 345Mbps/ 70Msps

## **Powerful Onboard Test Equipment**

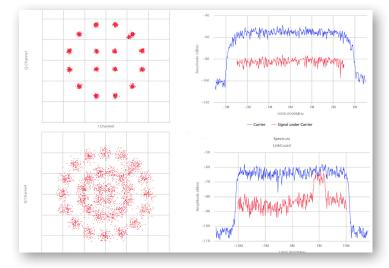


**Constellation view:** The Rx Constellation Monitor can be used to check for correct modem operation including checking for signal distortion and phase noise. The persistence mode is useful for showing any long-term effects due to phase noise and interference.



#### LinkGuard<sup>™</sup> Interference Detection

Built-in Spectrum Analyser showing LinkGuard<sup>™</sup> Signal-Under-Carrier interference detection without/with interferer present.



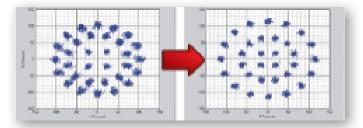


**Spectral view:** The Rx Spectrum Monitor is a powerful real-time spectrum analyser within the modem that is used to view the received signal spectrum. The monitor can not only display the wanted carrier but a Super Wide view allows checking for adjacent interfering carriers.

**Inbuilt Bit Error Rate Test Set (BERT):** The internal PRBS BER Tester allows pseudo-random bit patterns to be injected into the main traffic or overhead channel and the BER results to be monitored. Use of the ESC and AUX channels allows continuous real time traffic performance monitoring whilst the modem carries traffic. As well as average BER, number of bit errors and sync status, latency can also be measured.

#### ClearLinQ™

'Before and after' constellations showing ClearLinQ™ Adaptive Tx Pre-distorter compensating for severe non-linear signal distortion to a 32APSK carrier.



# The Paradise Family of Secure SCPC Modems

Paradise SCPC Modems		Point- to-Point	Mesh Point-to-M Star, Hybrid	o-MultiPoint,	Features of Note		
			10-20111		Hub	Remote Site	
Standard	1U 19″ Rack	QFlex-400	$\checkmark$	l		$\checkmark$	PCMA+ enhanced carrier overlay available
		QMultiFlex-400	$\checkmark$	✓	✓	✓	Optional Embedded Hub Canceller
		QFlex-400 P2MP	✓		· · · · · · · · · · · · · · · · · · ·	0 🗸	Configured remote
		QubeFlex	✓		180		Small Sat/LEO - support for CCSDS
		AXIOM-N	$\checkmark$			✓	IP-centric modem
Form Half Width Factor Rugged	Rack Mount	Q-Lite Half Width	✓		000 000 000	$\checkmark$	Mountable side-by-side in 1U rack space
	Half Width	AXIOM-C	✓			Marian Maria	Compact IP-centric modem
	Rugged	Q-Lite Rugged	✓			H 🗸	IP65 weatherproof outdoor modem
		AXIOM-R	$\checkmark$			v v	IP67 IP-centric modem
	OEM Card	Q-Lite Card	$\checkmark$		Contraction of the second s	✓	For OEM integration
		AXIOM-X	$\checkmark$			$\checkmark$	Our smallest modem

All modem models except QubeFlex are also available as **encrypted models**, capable of TCP/IP packet payload encryption using symmetric AES with 256-bit keys. Note that these models are export controlled.

The QFlex-400, Q-Lite, Q-Lite Half Width and Q-Lite Rugged models are also available as WGS-certified models.

## **Advanced Bandwidth-Efficient Features**

The QFlex-400<sup>™</sup> modem supports the most powerful bandwidth-saving technology available.

DVB-S2X, is between 20% and 60% more bandwidth efficient than its predecessor, DVB-S2.

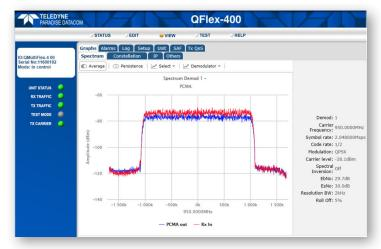
Paired Carrier+™ is our enhanced carrier overlap technology that allows transmit and receive carriers to occupy the same space segment.

XStream IP<sup>™</sup> bandwidth-saving IP features include ACM, acceleration and header and payload compression.

**Paired Carrier+:** used to reduce the occupied satellite bandwidth by up to 50% by overlaying the transmit and receive carriers in the same space segment. Adaptive self-interference cancellation is used to remove the unit's transmitted signal from the composite received signal, leaving just the desired signal.

## **Included Network Management**

Q-NET Navigator supports monitor and control of all Paradise modems from a single application. Includes easy-to-use navigation, support for multiple operator roles / access levels, continuous status / alarm polling and full access to all modem features. The web based Q-NET Navigator is included as standard, free of charge.



# **Main Specifications**

Topology	Point to Point or Star Modem within a Point to Multipoint Network
Frequency	<b>L-band:</b> 950 to 2,450MHz (resolution 1Hz) <b>IF:</b> 50 to 180MHz (resolution 100Hz) N-type connectors for Tx & Rx
Data Rates	Standard: 2,048kbps Options: 5, 10, 25, 60, 100, 200 & 345Mbps
Data Rate Limits	DVB-S2/S2X: 55kbps to 345Mbps FastLink™ LDPC: 18kbps to 100Mbps (1bps resolution) TPC: 2.4kbps to 60Mbps (1bps resolution)
Symbol Rate Limits	DVB-S2/S2X: 150ksps to 70Msps FastLink™ LDPC: 18ksps to 40Msps TPC: 2.4ksps to 40Msps
Operating Modes	DVB-S2/S2X (EN 302 307-1 & EN 302 307-2) Closed Network (+ ESC) (IESS-315) IBS/IDR (IESS-308/309/310/314) options
Impedance	50 <b>Ω</b>
Return Loss	<b>L-band:</b> 950MHz to 2GHz >16dB 2GHz to 2.45GHz >12dB <b>IF:</b> > 18dB
Redundancy	1:1 through 1:16 redundancy
Modulato	r
	L-band: +5 to -40dBm (950 to 1950MHz) 0 to -40dBm (1950 to 2150MHz) 0 to -30dBm (2150 to 2450MHz) (0.1dB steps)
Output Power Stability/ Accuracy	Stability: <u>+</u> 1.0dB, 0°C to 50°C Accuracy: <u>+</u> 0.375dBm
Transmit Filter Roll-off	5%, 10%, 15%, 20%, 25%, 35%
Phase Accuracy	±2° maximum
Amplitude Accuracy	±0.2dB maximum
Carrier Suppression	-30dBc minimum
Output Phase Noise	As EN 302 307, EN 300 421, IESS-308 & EN 301 210; minimum 16dB better than IESS-308/309
Harmonics & Spurious	Better than -60dBc/ 4kHz in-band
Transmit On/ Off Ratio	-65dB minimum
BUC PSU Option	24V or 48V DC via IFL cable, 200W
	Via IFL cable; 10MHz ± 0.01 ppm; 2dBm ± 2dBm
BUC 10MHz Reference	

# Demodulator

Input Range (dBm)	IF minimum: -130 + 10 log (symbol rate) L-band minimum: -140 + 10 log (symbol rate) IF/L-band maximum: -68 + 10 log (symbol rate)
Maximum Input Power	+10dBm
Wanted-to- Composite	-102 + 10 log (symbol rate)
Frequency Sweep Width	$\pm$ 1kHz to $\pm$ 255kHz (1kHz steps)
Acquisition Time	Dependent on FEC, data rate and sweep width
Receive Spectral Roll- off	5%, 10%, 15%, 20%, 25%, 35%
LNB 10MHz Reference	Via IFL cable; 10MHz $\pm$ 0.01ppm; 2dBm $\pm$ 2dBm
LNB Voltage	Programmable 13V, 15V, 18V, 20V or 24V DC to LNB via IFL cable; maximum 0.5A

# Test Facilities & Alarm Outputs

Built-in Test Tools	As part of built-in web server: Rx constellation monitor; Rx spectrum analyser; <b>LinkGuard™</b> Signal-Under -Carrier interference detection; beacon receiver function that provides automatic detection of satellite beacon transmissions time graphs for key performance indicators (IP throughput, Eb/No, etc.)
BER Tester	Bit error rate tester operates over main traffic or ESC channel, allowing BER monitoring while on traffic. Not available in DVB-S2/S2X modes. Supports various test patterns compatible with common BER testers
Other Test Modes	Transmit CW Transmit alternate 1-0 pattern Simulated satellite delay for TCP/IP packets
Alarm Relays	4 independent Form C relays for unit, Tx, Rx and deferred alarms

# Mechanical/Environmental

Size	1U chassis, 285mm deep excluding front panel handles and rear panel connectors and fans
Weight	3kg
Power Supply	90 to 264VAC, 1A @100V, 0.5A @240V, 47 to 63Hz Fused IEC connector (live and neutral fused); 48V DC option
Compliance	FCC, CE and RoHS compliant
Safety Standards	EN62368-1:2014,Edition 2
Emissions & Immunity	Emissions: EN 55032:2015 Class A Immunity: EN 55032:2017
Temperature	Standard: 0 to 55°C; Storage: -20°C to 70°C
Humidity	95% relative humidity, non-condensing

0

# **Features**

Features		Paired Ca	rrier+™ Option
ClearLinQ™ Adaptive Tx Predistorter つ	Corrects for linear & non-linear distortion in the RF chain (i.e. amplifier and transponder). Applicable to all FECs and modulations. Maximises amplifier linear output power; minimises required back-off. Up to 2dB performance gain	Paired Carrier+™	Transmit and receive carri- space segment. Echo can used to cancel the unwan the wanted receive carrier bandwidth between 25kH
DVB-S2/S2X Rx Adaptive Equaliser	Corrects for slope on the carrier and group delay (typ- ically found at transponder edges, causing inter-sym- bol interference). The 9-tap Rx equaliser is provided as standard; automatically switched on above 10Msps	Data Rate Options	licence 256kbps, 512kbps, 1024kb 10Mbps, 15Mbps, 20Mbps 50Mbps, 60Mbps, 80Mbps
DVB Carrier ID Option (ETSI TS 103 129)	Supports the identification of interfering carriers. Allows identification of individual modem carriers by superimposing a low-power CID waveform onto the	Carrier Asymmetry	345Mbps traffic rate Symbol rate: Up to 10:1
0	carrier with negligible degradation. Supported for all	Max Sym Rate	70MBaud (carrier roll-off 1
	carriers. The CID waveform contains a unique Carrier ID and other identity information. A carrier monitoring	Min Sym Rate	25kBaud
	system is required to decode CID waveforms	Delay Range	0 to 350ms
Traffic Interfaces	Standard: 4-port Gigabit Ethernet switch (RJ45 connectors;	Cancellation Range	-10 to +10dB local to remo
_	used for IP traffic and M&C) Options:	Cancellation ratio	28dB typical
	EIA-530 (RS422, X.21, V.35 and RS232 on 25-pin D-type female) G.703 E1/T1, E2/T2, E3/T3 (balanced on RJ45; unbalanced 75 $\Omega$ BNC female) Quad E1 G.703 (balanced RJ45) Quad ASI (75 $\Omega$ BNC female) Serial LVDS (25-pin D-type female) HSSI (50-pin HD SCSI-2 connector)	Es/No degradation (symmetric carriers)	<0.1dB for Es/No < 7dB. <0.2dB for 7dB < Es/No < <0.4dB for 11dB < Es/No < <0.5dB for 14dB < Es/No < <1.0dB for 16dB < Es/No < <1.5dB for 18dB < Es/No < <2.0dB for 20dB < Es/No <
Utility	IDR (to IESS 308; 50-way female D type connector) 9-way D type for 1:1 and 1:N redundancy (compatible	Monitoring	Delay, frequency offset, p channel amplitude slope a sales)
Interfaces	with Q-NET PDQS Redundancy Switch); <b>15-way D</b> <b>type</b> for alarms (4 independent Form C relays for unit, Tx, Rx and deferred alarms), Tx Inhibit signal and scalable DC voltage output for antenna pointing; <b>USB</b> <b>connector</b> for software upgrades, etc.; <b>Second fan;</b> <b>FSK signalling</b>	Mobile Operation	Uses GPS data to continua relative to satellite, allowir mobile environments any

	-
Paired Carrier+™	Transmit and receive carriers are overlaid in the same space segment. Echo cancellation techniques are used to cancel the unwanted transmit carrier, leaving the wanted receive carrier. Supports an occupied bandwidth between 25kHz and 70MHz depending on licence
Data Rate Options	256kbps, 512kbps, 1024kbps, 2.5Mbps, 5Mbps, 10Mbps, 15Mbps, 20Mbps, 25Mbps, 30Mbps, 40Mbps, 50Mbps, 60Mbps, 80Mbps, 100Mbps, 200Mbps and 345Mbps traffic rate
Carrier Asymmetry	Symbol rate: Up to 10:1
Max Sym Rate	70MBaud (carrier roll-off 10% max)
Min Sym Rate	25kBaud
Delay Range	0 to 350ms
Cancellation Range	-10 to +10dB local to remote carrier
Cancellation ratio	28dB typical
Es/No degradation (symmetric carriers)	<0.1dB for Es/No ≤ 7dB. <0.2dB for 7dB < Es/No ≤ 11dB. <0.4dB for 11dB < Es/No ≤ 14dB. <0.5dB for 14dB < Es/No ≤ 16dB. <1.0dB for 16dB < Es/No ≤ 18dB. <1.5dB for 18dB < Es/No ≤ 20dB. <2.0dB for 20dB < Es/No ≤ 22dB.
Monitoring	Delay, frequency offset, power offset, lock status, channel amplitude slope and group delay (consult sales)
Mobile Operation	Uses GPS data to continually recalculate position relative to satellite, allowing uninterrupted operation in mobile environments anywhere in satellite footprint

# **Forward Error Correction**

DVB-S2X	Normal Frame:
EN 302 307-2	<b>QPSK</b> 13/45, 9/20, 11/20
0	<b>8PSK</b> 23/36, 25/36, 13/18
Includes	8APSK-L 5/9, 26/45
support for	<b>16APSK</b> 26/45, 3/5, 28/45,23/36, 25/36, 13/18, 7/9,
DVB-S2	77/90
	16APSK-L 5/9, 8/15, 1/2, 3/5, 2/3
	32APSK 32/45, 11/15, 7/9 32APSK-L 2/3
	64APSK 11/15, 7/9, 4/5, 5/6 64APSK-L 32/45

## Short Frame:

QPSK 11/45, 4/15, 14/45, 7/15, 8/15, 32/45 **8PSK** 7/15, 8/15, 26/45, 32/45 **16APSK** 7/15, 8/15, 26/45, 3/5, 32/45 **32APSK** 2/3, 32/45

DVB-S2	<b>QPSK</b> 1/4, 1/3, 2/5, 1/2, 3/5, 2/3, 3/4, 4/5, 5/6, 8/9, 9/10
EN 302 307-1	<b>8PSK</b> 3/5, 2/3, 3/4, 5/6, 8/9, 9/10
	16APSK 2/3, 3/4, 4/5, 5/6, 8/9, 9/10
	<b>32APSK</b> 3/4, 4/5, 5/6, 8/9, 9/10
FastLink™	BPSK 0.499
Low-Latency	(O)QPSK 0.532, 0.639, 0.710, 0.798
LDPC	8PSK/8QAM 0.639, 0.710, 0.778
0	16APSK/16QAM 0.726, 0.778, 0.828, 0.851
	32APSK 0.778, 0.828, 0.886, 0.938
	64QAM 0.828, 0.886, 0.938, 0.960

Optional Functionality

# **Ethernet: Standard Features**

Bridging and Static Routing	<b>Trunking mode:</b> Hardware Layer 2 switch support- ing 345Mbps bi-directional traffic at up to 200,000 packets per second; zero jitter <b>Layer 2 bridge &amp; Layer 3 router:</b> Software process- ing capability nominally 150k packets per second. However, this is derated when internal optimisation features are enabled
IPv4/IPv6	Dual IPv4/IPv6 TCP/IP supporting IPv4/IPv6 bridging and routing
VLAN Support	IEEE 802.1q VLAN support IEEE 802.1p packet prioritisation using strict priority or fair weighting queuing
Software De- fined Network Support	OpenFlow and other SD-WAN protocols provide support for network virtualisation; see Q-NET Satel- lite Network Solution whitepaper for more details
DHCP	DHCP client for automatic allocation of M&C IP address; DHCP server allocates IP addresses to network devices
NAT	NAT firewall; allows all network devices to share a single IP address when viewed from other end of satellite link
SNMP	SNMP v1, v2c & v3
Access Control Lists	Separate IP and MAC address black/white user access control lists
Network Time Protocol (NTP)	NTP client synchronises modem time & date to NTP server; provides millisecond accuracy
Web Server	Modem web server M&C interface (including built-in tools listed under Test Facilities)
AAA RADIUS Secure User Login	Authentication, Authorisation & Accounting. Greater access control & accountability. Replaces standard modem login with user's personal network login credentials
IP Metrics	Tx, Rx throughput (bps, pps) graphs; dropped, errored packet counts
sFlow Perfor- mance Metrics	sFlow is the industry standard for network monitoring, giving full modem performance visibility to sFlow compatible network management devices
Active Queue Management (AQM)	Implements CoDel (controlled delay) which overcomes buffer bloat by maintaining a constant delay through the modem for all IP packets
MPEG over IP	Supports the efficient transfer of SMPTE 2002-2 MPEG2 transport streams over satellite
OpenAMIP Protocol Support	Controls modem interaction with compliant antenna control units to support antenna deployment/ pointing/tracking
Virtual Routing & Forwarding	VRF supports multiple modem routing tables, allowing inter-VLAN routing
Packet Generator/ Analyser	Generates & analyses TCP & UDP packet streams, allowing modem-to-modem IP testing without any PCs
Ethernet MTU Size	Standard: 10k bytes

# Ethernet: XStream IPTM Ontion

Ethernet: X	Stream IP™ Option
Description	XStream IP™ is an integrated set of IP optimization and traffic management features designed for maximum reliability and bandwidth efficiency. The maximum throughput depends on features enabled & traffic format
Traffic Shaping	Provides guaranteed throughput for priority traffic; supports Committed and Burst Information Rates. Stream classification by VLAN ID, IP address, IEEE 802.1p priority, Diffserv DSCP, PID & MPLS EXP
Header Compression	Robust Header Compression (RFC 3095). Reduces Ethernet/IP/UDP/TCP/RTP header sizes typically by 90%. 1-way packet processing limit: 60,000 pps; 2-way limit: 45,000 pps. Includes Ethernet header compression (compresses 14-byte Ethernet frame to typically one byte)
Payload Compression	Uses Deflate algorithm (RFC 1951) to compress TCP & UDP packets; typical payload compression of 50%
Dynamic Routing	RIP V1, V2; OSPF V2, V3; BGP V4
TCP Acceleration	Typical throughput level of 90% of link capacity. Supports 4,400 concurrent accelerated TCP connections (plus at least 40,000 unaccelerated TCP connections) up to 100Mbps
AES-256 Encryption	Supported on the QFlex-400E model only.
Ethernet: X	Stream IP™ DVB-S2X
Note	Provided as standard as part of DVB-S2/S2X
ACM	Dynamically varies modcod with varying link conditions, maximises throughput at all times by converting unused link margin into additional throughput; 100% link availability
IP-over-DVB Encapsulation	Supports the transmission of IP packets with/without Ethernet frames over DVB-S2/S2X; encapsulates & decapsulates using GSE (see below), MPE (EN 301 192), ULE (RFC 4326) or Paradise XStream Encapsulation (PXE)
GSE Encapsulation	Highly efficient encapsulation of IP packets or Ethernet frames; compatible with EN 302 307-2 standard, for use with DVB-S2 and DVB-S2X
Network C	ontrol
Description	Web browser user interface support is provided as

Description	Web browser user interface support is provided as standard. SNMP and command line interfaces support the development of third-party user interfaces. In addition, the following network control application options are available			
Q-NET™ Navigator	A simple interface to allow all Q-series modems in a network to be monitored and controlled from a single desktop application. Provided as standard, free of charge.			

# Ordering: QFlex-400™

Standard Features		Description
Base Modem	$\overline{\mathbb{Q}}$	2.4kbps to 2.048Mbps Tx/Rx Closed Network (+ ESC) modem with 4-port Gigabit Ethernet switch for M&C and traffic. Front-panel keypad and display IF operation 50 to 180MHz. L-band operation 950 to 2450MHz; high-stability 10MHz reference TPC: BPSK, QPSK, OQPSK, 8PSK, 8QAM and 16QAM; to 60Mbps subject to prevailing modem data rate. All features described under Ethernet Standard Features. All features described under Test Facilities AUPC: Automatic Uplink Power Control AC mains input
Optional Features		
Tx Only	0	Transmit functions only
Rx Only	0	Receive functions only
Extend Tx Data Rate	$\bigcirc$	5Mbps data rate: Extends base operation to 5Mbps
	$\bigcirc$	10Mbps data rate: Extends 5Mbps operation to 10Mbps
	$\bigcirc$	25Mbps data rate: Extends 10Mbps operation to 25Mbps
	$\bigcirc$	60Mbps data rate: Extends 25Mbps operation to 60Mbps
	$\bigcirc$	100Mbps data rate: Extends 60Mbps operation to 100Mbps
	$\bigcirc$	200Mbps data rate: Extends 100Mbps operation to 200Mbps (DVB-S2 & DVB-S2X only)
	$\bigcirc$	345Mbps data rate: Extends 200Mbps operation to 345Mbps (DVB-S2 & DVB-S2X only)
XStream IP™	$\bigcirc$	Xstream IP Bundle, includes all of the features listed below:
		<b>Traffic Shaping:</b> Supports CIR/BIR/priority settings for IP streams classified by VLAN ID, IP address, Diffserv class, IEEE 802.1p priority, MPLS EXP field & MPEG2 transport stream PID
		Header Compression: IP/UDP/TCP/RTP packet header compression (RFC 3095) plus Ethernet header compression
		Payload Compression: TCP/UDP packet payload compression using the Deflate algorithm (RFC 1951)
		Dynamic Routing: RIP, OSPF and BGP
		TCP Acceleration: Up to 4,400 concurrent accelerated TCP connections to 100Mbps subject to prevailing data rate
<b>DVB-S2X</b> To 345Mbps subject to prevailing modem data rate limits	0	<b>DVB-S2/S2X CCM Tx:</b> DVB-S2 QPSK, 8PSK, 16APSK & 32APSK Tx operation per EN 302 307-1. DVB-S2X QPSK, 8PSK, 8APSK, 16APSK, 32APSK & 64APSK Tx operation per EN 302 307-2. Includes 5%, 10%, 15%, 20%, 25% & 35% spectral roll-offs. Includes Smartlink™ and XStream IP™ DVB-S2X, which comprises ACM, VCM and IP-over-DVB encapsulation
	0	<b>DVB-S2/S2X CCM Rx</b> : Add-on card supporting DVB-S2 QPSK, 8PSK, 16APSK & 32APSK Rx operation per EN 302 307- 1. DVB-S2X QPSK, 8PSK, 8APSK, 16APSK, 32APSK & 64APSK Rx operation per EN 302 307-2. Includes 5%, 10%, 15%, 20%, 25% & 35% spectral roll-offs. Includes Smartlink™ and XStream IP™ DVB-S2X, which comprises ACM, VCM and IP-over-DVB decapsulation
FastLink™ Low-latency LDPC	0	Add-on card; includes BPSK, QPSK, OQPSK, 8PSK, 8QAM, 16APSK, 16QAM, 32APSK & 64QAM; to 100Mbps subject to prevailing modem data rate limits; includes 5%, 10%, 15%, 20%, 25% & 35% spectral roll-offs as standard

# Ordering: QFlex-400™ Continued

Paired Carrier+™	$\bigcirc$	Paired Carrier+™ add-on card (requires one or more options below)
Subject to prevailing modem data rate limits. Occupied bandwidth: minimum 25kHz;	$\bigcirc$	Paired Carrier+™ up to <b>256kbps</b> (requires Paired Carrier+™ add-on card)
	0	Extends Paired Carrier+™ up to <b>512kbps</b>
	$\bigcirc$	Extends Paired Carrier+™ up to <b>1.024Mbps</b>
maximum	$\bigcirc$	Extends Paired Carrier+™ up to <b>2.5Mbps</b>
72MHz	$\bigcirc$	Extends Paired Carrier+™ up to <b>5Mbps</b>
Paired Carrier+™ is	$\bigcirc$	Extends Paired Carrier+™ up to <b>10Mbps</b>
also available as a low-cost 90 -day license for light users (the license counts down only when Paired Carrier+™ is being actively used) - please contact us for details	$\bigcirc$	Extends Paired Carrier+™ up to <b>15Mbps</b>
	$\bigcirc$	Extends Paired Carrier+™ up to <b>20Mbps</b>
	$\bigcirc$	Extends Paired Carrier+™ up to <b>25Mbps</b>
	$\bigcirc$	Extends Paired Carrier+™ up to <b>30Mbps</b>
	$\bigcirc$	Extends Paired Carrier+™ up to <b>40Mbps</b>
	$\bigcirc$	Extends Paired Carrier+™ up to <b>50Mbps</b>
	$\bigcirc$	Extends Paired Carrier+™ up to <b>60Mbps</b>
	$\bigcirc$	Extends Paired Carrier+™ up to <b>80Mbps</b>
	$\bigcirc$	Extends Paired Carrier+™ up to <b>100Mbps</b>
	$\bigcirc$	Extends Paired Carrier+™ up to <b>200Mbps</b>
	0	Extends Paired Carrier+™ up to <b>345Mbps</b>
Terrestrial Interfaces	$\bigcirc$	<b>G.703:</b> Provides unbalanced G.703 on 2xBNC 75 $\Omega$ sockets $\delta$ balanced G.703 on RJ45; includes G.703 clock
(Please choose up to two hardware options)		exten-sion, which provides a high-stability reference clock over satellite (alternative to GPS); includes Drop & Insert; supports E1, T1, E2, T2, E3 & T3
	$\bigcirc$	EIA-530: D25 DCE supporting RS422/X.21/V.35/RS232
	$\overline{\bigcirc}$	<b>Quad E1:</b> Balanced G.703 on 4xRJ45; all 4 ports support Drop & Insert and are enabled as standard; supports Closed
	$\bigcirc$	Network (+ ESC) satellite framing (< 0.5% overhead); MultiMux enabled as standard: dynamically replaces one or two
		E1 ports with IP and/or EIA-530, allowing combinations such as: 2 E1s + up to 32Mbps IP + up to 8Mbps
	$\bigcirc$	EIA-530, or 3 E1s + up to 32Mbps IP, or 3 E1s + up to 8Mbps EIA-530, or up to 8Mbps EIA-530 plus up to 32Mbps IP
	0	Quad ASI: 4xBNC 75Ω sockets; includes DVB-S/DSNG FEC (for use with ASI, or MPEG over IP, or general IP)
	0	Serial LVDS: On 25-way D-type connector
	$\bigcirc$	HSSI: On HD50 50-way SCSI-2 connector
	$\bigcirc$	<b>IDR:</b> To IESS-308; 50-way female D-type connector; includes Advanced AUX (variable rate synchronous Aux channel; includes option to replace IDR audio channels with serial data); includes Audio option (for IBS carriers this allows 2 x
		audio in 64kbps or 2 x audio+64kbps data in 128kbps - requires IBS option)
Optimised Spectral Roll-Off 🔾		Extends the standard 35%, 25% and 20% roll-off factors to include 5%, 10% and 15% roll-offs for TPC and legacy FEC's
ClearLinQ™	$\bigcirc$	Adaptive Tx Predistorter: Corrects for linear & non-linear distortion in the RF chain (amplifier & transponder). Appli-
	Ŭ	cable to all FECs and modulations
DVB-CID	$\bigcirc$	DVB Carrier ID: Tx carrier identification per ETSI 103 129
IBS	$\bigcirc$	Satellite framing to IESS 309 with low-rate Intelsat ESC (to IESS 403) and high-rate IBS ESC
Legacy FEC	$\bigcirc$	Sequential FEC (limited to maximum of 2.048Mbps); TCM 8PSK 2/3 to IESS 310; Viterbi BPSK/QPSK/OQPSK FEC rates
		1/2, 3/4 & 7/8; Intelsat Reed-Solomon outer codec
DC Input	0	48V DC: K3025 48V DC primary power input (in place of 100 to 240V AC input)
BUC PSU	0	AC In & 24V Out: P3553 AC input, 24V 200W DC to Tx BUC
	0	AC In & 48V Out: P3554 AC input, 48V 200W DC to Tx BUC
	$\bigcirc$	48V In & 24V Out: P3555 48V DC input; +24V 200W DC to Tx BUC
	0	48V In & 48V Out: P3556 48V DC input; +48V 200W DC to Tx BUC

# **Global Sales Offices**

U.K. HEADQUARTERS (Modem) Global Business Development & Sales Director (Modem) Paul McConnell Teledyne Paradise Datacom 106 Waterhouse Lane, Chelmsford, Essex, England, CM1 2QU Tel: +44(0)1245 847520 Mobile: +44(0)7720 707499 paul.mcconnell@teledyne.com

Sales Director, Asia Pacific (RF & Modem) Tavechai M. Teledyne Paradise Datacom 333, 20 Fl., C1, Lao Peng Nguan Tower 1, Vibhavadi-Rangsit Rd., Chatuchak, Bangkok 10900 Thailand

Tel: +66 2 2722996 Mobile: +66 83 5545145 tavechai.mektavepong@teledyne.com

U.S. HEADQUARTERS (RF) Teledyne Paradise Datacom 11361 Sunrise Park Drive Rancho Cordova, CA 95742 sales@paradisedata.com

Global Business Development & Sales Director (RF) Timothy Sheerin, (508) 273-5902 timothy.sheerin@teledyne.com

Sales Director, Eastern U.S. & Latin America (RF) John O'Grady, (848) 220-6464 john.ogrady@teledyne.com

Sales Director, Western U.S. & Canada (RF & Modem) Bruce Grieser, (480) 444-9676 bruce.grieser@teledyne.com

Teledyne Paradise Datacom reserves the right to change specifications of products described in this document at any time without notice and without obligation to notify any person of such changes.

Refer to the website or contact Sales or Customer Support for the latest product information. The modem is classified ECCN 5A991.b.4 and is subject to U.S. Department of Commerce export control. Export re-export or diversion contrary to U.S. law is prohibited.



www.teledynedefenseelectronics.com/paradisedatacom